



Client:	
Order #:	
Project:	
Type:	

DESCRIPTION

The brand-new TITUS LED Wall Pack, available in wattages from 11W to 100W. Uniform light distribution and excellent LED lumen maintenance rate, high energy efficiency, low cost, while taking into account the stylish design, ensuring that the fixture has a long service life. Emergency egress battery and light control are optional, which is an ideal choice to meet.

FEATURES

- Selectable Wattage and CCT settings allowing to set the lumen value and CCT of the fixture to a level that is perfectly suitable for the jobsite.
- Two-piece die-cast aluminum housing secures the thermally conductive LED panel and electrical chamber.
- Casting thermally conducts LED heat to optimize performance and long life.

CONSTRUCTION & ELECTRICAL

- Two-piece die-cast aluminum housing secures the thermally conductive LED panel and electrical chamber.
- Casting thermally conducts LED heat to optimize performance and long life.
- Universal 120-277VAC or Universal High 347-480VAC
- 1-10V Dimming
- Both drivers have a power factor >90%, THD <20%.
- Operating Temperature Range: -40°C to 40°C (-40°F +104°F).

Note: Operating with emergency battery temperature range: 10° C to 40° C ($+50^{\circ}$ F - $+104^{\circ}$ F).

PERFORMANCE DATA

CR

70+

CCT

3000K, 4000K, 5000K

Projected Lifetime

>50,000+ Hours (L70)

Dimming

0-10Dimming Standard, 10% down to 100%

Operating Temperature

-40°C to 40°C Ambient

Warranty

5 year Standard 10 Year Extended

ORDERING INFORMATION

TITUS	/	/ /	,	/ ,	/	/ ,	/ ,	/	/
SERIES	SIZE	WATTAGE	CRI/CCT	VOLTAGE	DRIVER FEATURES	FINISH	PHOTOCELL	EMERG. BATT.	WARRANTY

FIXTURE SERIES					
TITUS	Slim Full Cut Off LED Wall Pack				
SIZE	SIZE				
4	4 Inch Deep Wall Pack (26WS, 38WS, 65WS)				
5	5 Inch Deep Wall Pack (100WS)				
WATTA	WATTAGE				
26WS	11W, 15W, 21W, 26W Select.				
38WS	17W, 23W, 31W, 38W Select.				
65WS	23W, 34W, 49W, 65W Select.				
100WS	43W, 62W, 84W, 100W Select.				
CRI/CCT					
CS	70+CRI, 30K, 40K, 50K CCT Select.				

VOLTAGE				
UNV	Universal 120-277VAC			
UHV	Universal High 347-480VAC (65WS & 100WS Only)			
DRIVER	R FEATURES			
10V	0-10V Dimming			
FINISH				
BZ	Bronze Powder Coat Finish (Standard)			
WH	White Powder Coat Finish (MOQ & Ext. Lead Times)			
BL	BL Black Powder Coat Finish (MOQ & Ext. Lead Times)			
CU	Custom Powder Coat Finish (Contact Factory)			

PHOTOCELL				
PC	120-277 VAC Button Photocell			
EMERGENCY BATT. BACKUP				
EM8	8 Watt (900 lm) 90 Min. Emerg. Batt.			
WARRANTY				
- 5 Year Warranty (Standard)				
10Y	10 Year Warranty			
10YL	10 Year Warranty with Labor			



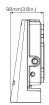


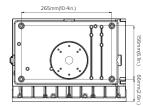
DIMENSIONS

unit: mm/inch


4 Inch Small Size (26WS, 36WS, 65WS)



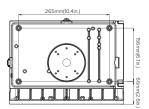




5 Inch Large Size (100WS)







ELECTRICAL DATA

Number	Driver Current	Nominal Power	INPUT VOLTAGE	CU RRENT
Of Drivers	(mA)	(W)	(V)	(Amps)
1	430	26	120	0.22
		26	208	0.13
		26	240	0.11
		26	277	0.09
1	680	38	120	0.32
		38	208	0.18
		38	240	0.16
		38	277	0.14
	980	65	120	0.54
		65	208	0.31
1		65	240	0.27
		65	277	0.23
	1850	65	347	0.19
		65	480	0.14
1	850	100	120	0.83
		100	208	0.48
		100	240	0.42
		100	277	0.36
	2520	100	347	0.29
	2320	100	480	0.21

