



RFLP LED FLAT PANEL

Client:	
Order #:	
Project:	
Туре:	



PERFORMANCE DATA

EFFICACY 143 - 160Lumens per Watt (LPW)

CCT/CRI 3500K, 4000K or 5000K, 80+ CRI

RATED LIFE >150,000 Hours (L70) >50,000 Hours (L90)

LUMEN OUTPUT Lumen Output Ranges from 2,686 to 7,650 Lumens

OPERATING TEMPS -20°C to 50°C (-4°F - 122°F) Ambient

WARRANTY

5 year Standard 10 year Extended 10 year Extended with Labor

DESCRIPTION

Introducing the RFLP, a high-performance LED panel designed with a unique back-lit system for extended durability and superior lighting solutions. The RFLP features switchable CCT and switchable wattage, allowing users to eortlessly select their desired settings using fixture-mounted switches. This innovative fixture oers five dierent wattage options, ranging from 17W to 50W—delivering an impressive 145 lumens per watt, making it the only product on the market with such versatility while eliminating the need to stock multiple configurations. Whether you need low wattage or high wattage, the RFLP is designed to meet all your lighting needs in one convenient fixture.

CONSTRUCTION & ELECTRICAL

Die formed and stamped steel housing.

RoHS Compliant with minimal Mercury.

Standard 120-277VAC Input Voltage

Power Factor ≥ 0.9

THD ≤ 10%

Weight: 2x4: 19.5lbs, 2x2: 10lbs, 1x4: 10.25lbs

Low Flicker with Standard 0-10V Dimming

FEATURES

- Selectable Wattage and CCT gives five light output and three CCT options reducing SKUs and making project ordering and logistics easier.
- Order a single model and use the selections to match your project application's requirements.
- Light weight construction is 40% lighter than edge light designs on average.
- Reduced weight allows contractors to speed up installation and move on to their next project.
- No gaps in the construction eliminates light leak.
- Fits standard 1" and 9/16" T-Bar grid ceilings found in most offices.

ORDERING INFORMATION

IES	SIZE WATTAGE CCT VC	DETAGE DRIV FEATU			Ύ ΤΑΑ	
FIXTURE SERIES		VOLTAGE		EMERGE	EMERGENCY BATT. BACKUP	
RFLP	LED Flat Panel	UNV	Universal 120-277VAC	EM8	8 Watt (900 lm) 90 Min. Eme	
SIZE		DRIVER FEATURES		WARRAN	WARRANTY	
14	1x4 Nominal Size	10V	0-10 V Dimming	-	5 Year Warranty (Standard)	
22	2x2 Nominal Size	12V	12V Aux Power & 0-10V Dimming	10Y	10 Year Warranty	
24	2x4 Nominal Size	FINISH		10YL	10 Year Warranty with Labor	
WATTAGE*		WH	White Finish		TAA COMPLIANCE	
40WS	40WS 17W, 20W, 25W, 32W, 40W Select. (2,660 -		CONTROLS		Standard prouduct	
	5,750 lm) (1x4, 2x2)	SRB	Sensor Ready Plug'n'Play Bracket	TAA	Trade Agreement Act Comp	
50WS	17W, 25W, 30W, 35W, 50W Select. (2,700 - 7,250 lm) (2x4)	MDLP	Motion PIR Occ. & Daylight Harv., Plug'n'Play			
ССТ			- · ·	_		
CS	80+ CRI, 35K, 40K, 50K CCT Select.	MDLPBA	Motion PIR Occ. & Daylight Harv., Plug'n'Play, Bluetooth App			



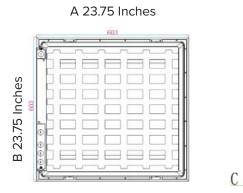


PHOTOMETRIC DATA

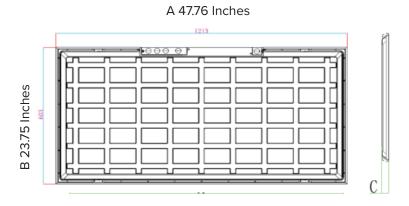
MODEL NUMBER	INPUT WATTAGES	LUMEN OUTPUTS*	EFFICACY
RFLP/22/40WS	17W / 20W / 25W / 32W / 40W	2,670 / 3,100 / 3,800 / 4,725 / 5,750	143 - 158 LPW
RFLP/24/50WS	17W / 25W / 30W / 35W / 50W	2,720 / 3,900 / 4,600 / 5,290 / 7,260	153 - 160 LPW

*Lumen Outputs based on 4000K/5000K


DIMENSIONS



1.42 Inches Deep



1.42 Inches Deep



© Copyright REVO Lighting 2024 REVO Lighting practices a program of continuous product development, and as a result product specifications change frequently. We reserve the right to change product specifications without notice. Contact REVO for the latest product information.

